

#### **Statewide Improved Access**

David Harris, B.S. Change Leader
Michaelle Statham, Executive Sponsor
ODMHSAS



#### **Understand & Involve the Customer**

- Each year, providers identify state-level barriers to improving treatment access and retention.
- Providers identified the need for more ASAM & ASI trainings as a top barrier.
- The contract requires treatment professionals to be trained in certain clinical instruments.
- Staff cannot assess clients until they attend the appropriate trainings.



#### AIM (Plan)

 Increase Access to Assessment by Making Required Trainings More Available

- Researched Web-based Trainings
- ➤ Met with SA Recovery and HRD Staff
- Considered Partnerships w/ Regional Tech Centers
- > Found some activity already occurring



## Change (Do)

- First change: Increased frequency of trainings
- Updated training sign-in sheet to include hire date.

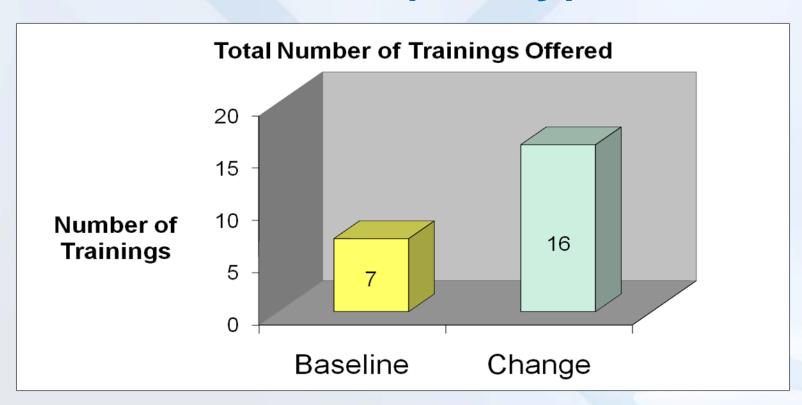


#### **Baseline Data**

Jan. 1 – June 30, 2008

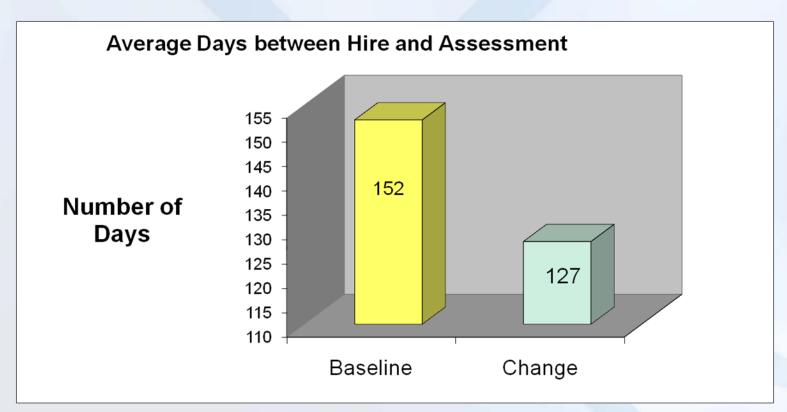
# of days elapsed between hire date and ASI & ASAM training	152 days
Total # of trainings offered	7 trainings
Total # of staff trained	317 staff
Total # of assessments	7,102 assessments





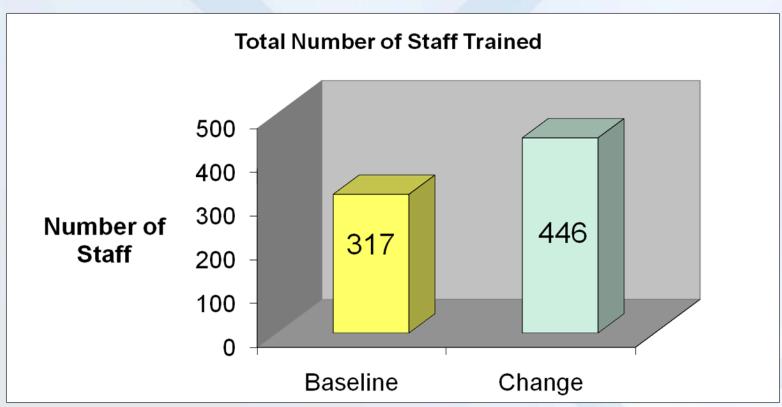
# of total trainings offered: 16 = 129% increase





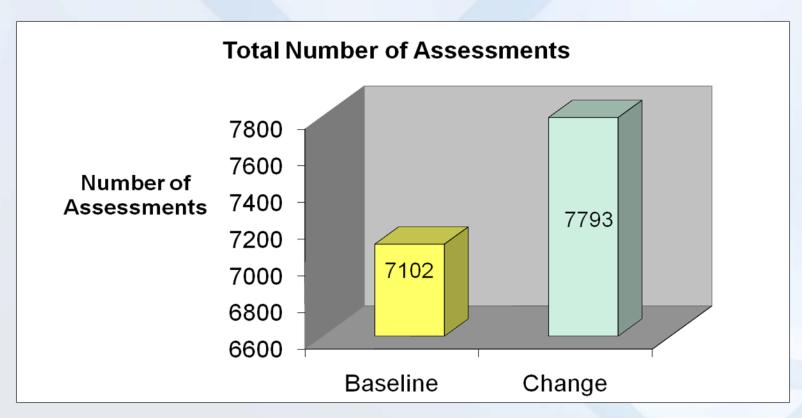
staff completed training 25 days sooner = 16.4% decrease





Total # Staff Trained = 446 41% increase





Total # of Assessments = 7793 9.7% increase



## **Next Steps (Act)**

Continue to monitor the data

Researching web-based options for ASAM

# STAR-SI

#### **IMPACT** (Business Case, Lessons Learned)

Revenue earning potential/clinician is calculated as
 18 days x 2 assessments/day x \$240/assessment=\$8,640

Actual increase in revenue received from assessments
 691 more assessments x \$240/assessment = \$165,840